

#### **Business & Purchasing Office**

Board Presentation July 21, 2021



#### Who We Are



#### **About Us:**

Mission & Focus:

To exceed client expectations by maximizing fiscal resources and providing quality support services



# Leadership Group

over 90 years of experience



Dr. Jesus Amezcua Assistant Superintendent for Business Support Services

Stephanie Barnett
Chief Accounting Officer



Kendra Jackson
Purchasing Director



#### **About Us:**

#### GOAL #1

•Impact education by responding to the evolving needs of Harris County

#### GOAL #2

•Deliver value to Harris County by utilizing resources in an ethical, transparent and fiscally responsible manner

#### GOAL #3

Provide cost savings to school districts by leveraging tax dollars



# Service Highlights



Best Practice Committee - CPAs



**Continued Division Support** 



Service Highlights

Fraud Awareness Award Risk Assessment Process

**EDGAR Compliant** and Leader

**2021 Pinnacle Award Winner** 

648 attendees at School Finance Council

**8 National Awards** 

Presentations at Conferences. TASBO, ISM, etc No Letter to
Management
Comments –
Unmodified Opinion



#### **The Bottom Line**



#### Multiple awards and Unmodified Opinion

Strength is: Focused, trained and Valuable Staff -WOW Rocking Division

24 Full time equivalents = 3% of total personnel force

1.8% of total budget

Excellent Bond Rating and Financial Indicators

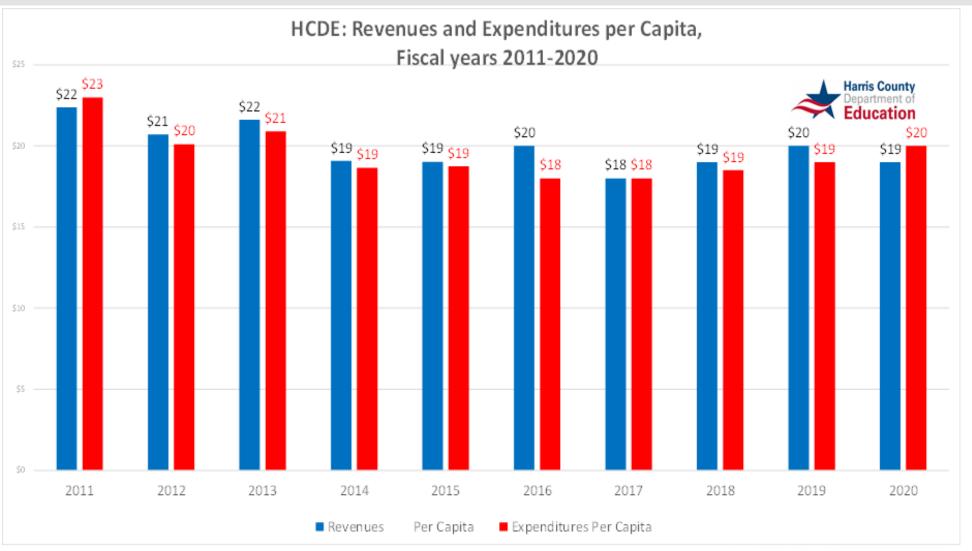
### Performance Ratios

Ratios	Calculation	Benchmark	Most Current - FY 21		
1.Repayment Analysis					
Debt Payment/Income Ratio	Debt Payment/Income	< 25%	<b>6%</b>		
2.Liquidity Analysis					
<b>Current Ratio</b>	Assets/Liabilities	>1	1.34		
3.Solvency Analysis					
Debt/Asset Ratio	Liabilities/Assets	Between 35% and %50%	<b>75</b> %		
4.Profitability Analysis					
Return on Assets	Income to Assets	2%	3%		
Return on Equity	Income to Equity	7%	9%		

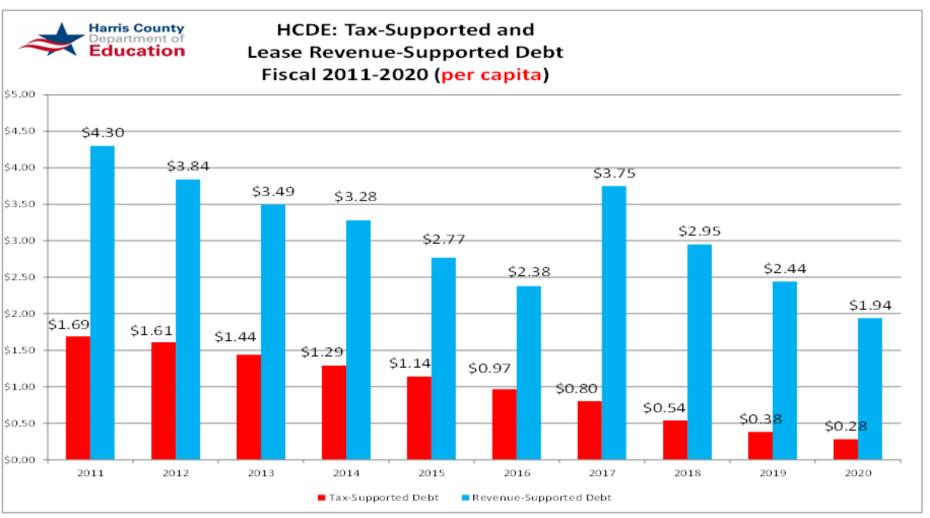
#### Performance Ratios

5.Financial Capability Analysis				
Bonded Debt per Capita	Long-term general obligation debt to taxpayers. (includes pension)	Betw \$5.00 & \$12.5	3.40	
Property Taxes per	Amount of tax	Betw \$5.32 &	\$ 3.40	
Capita	burden to taxpayer.	\$10.66		
Debt Service Load	Amount of annual budget used to pay off long-term debt.	Betw 5% to 10%	4%	
6.Financial Position Analysis				
Unassigned Fund Balance	% of annual revenue	Between 15% & 30%	22%	
7.Financial Efficiency Analysis				
Gross Revenue >	General Fund	Between \$800K	\$ 3,003,565	
Operating Expenditures	Results	& \$1.5M		

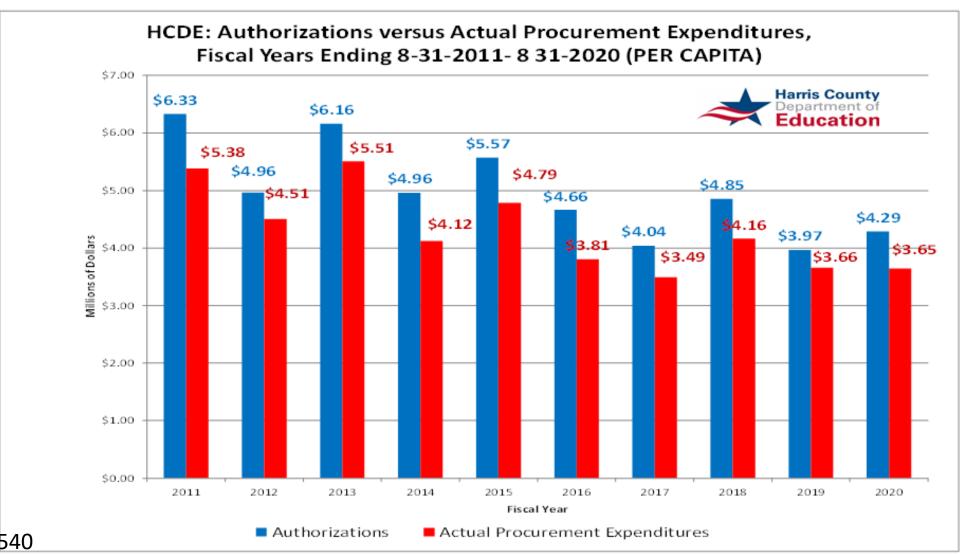
Revenue/ Expenditure Per Capita



# Debt Per Capita

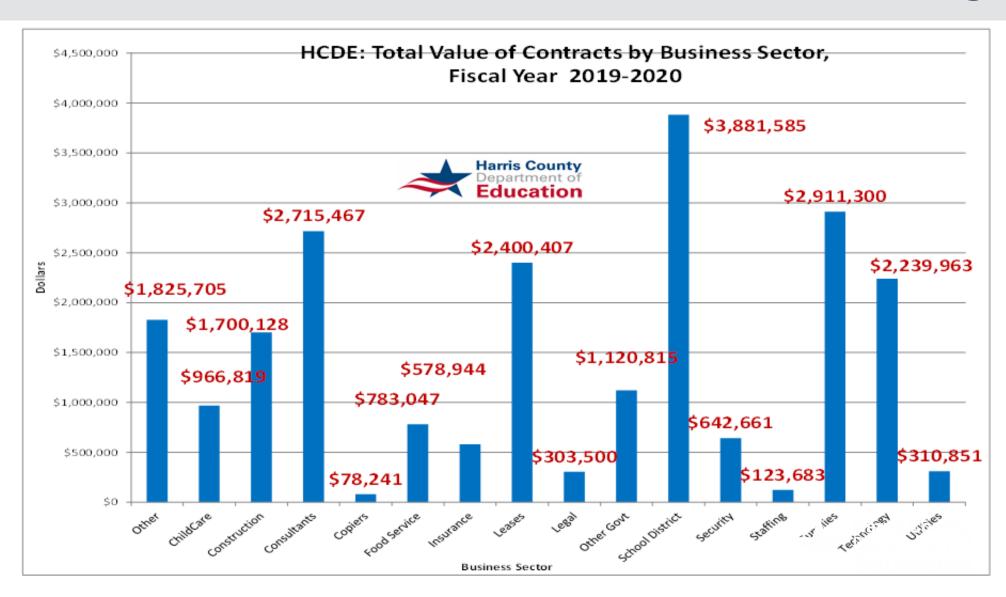


## Purchases Per Capita



2020 Population 4,767,<u>540</u>

# Contracts By Sector



## **Key Highlights**

### **Business & Purchasing**

- EDGAR Class and Webinar
- Participated as a REAL SuperMENtor where Dr. Amezcua and Jaime Martinez read to children at a Head Start center via zoom
- Dr. Amezcua is on the Education Committee for the Rotary Club and Adoption Fair held at HCDE
- Taught financial courses at Principal and Superintendent Academy
- Taught EDGAR Courses for Institute of Supply Management
- Taught EDGAR rules to other school district staff
- Taught several financial courses to City of Houston employees
- Dr. Amezcua also participated in TASBO committees
- Best Practice Committee-Texas Certified Public Accountants
- Best Practice Committee-GFOA and ASBO
- Assisted various ISDs- Pearland ISD, Stafford MSD and Beeville ISD



#### **SEE THE IMPACT**

# Questions?



